

FOR SALE \$2,400,000

12477 E. Broad St SW, Pataskala, Ohio 43062

17,200 sq. ft. Retail Showroom on 9.774 Acres

Zoned GB – General Business



Harley Davidson Showroom Set to Vacate April 2, 2020.

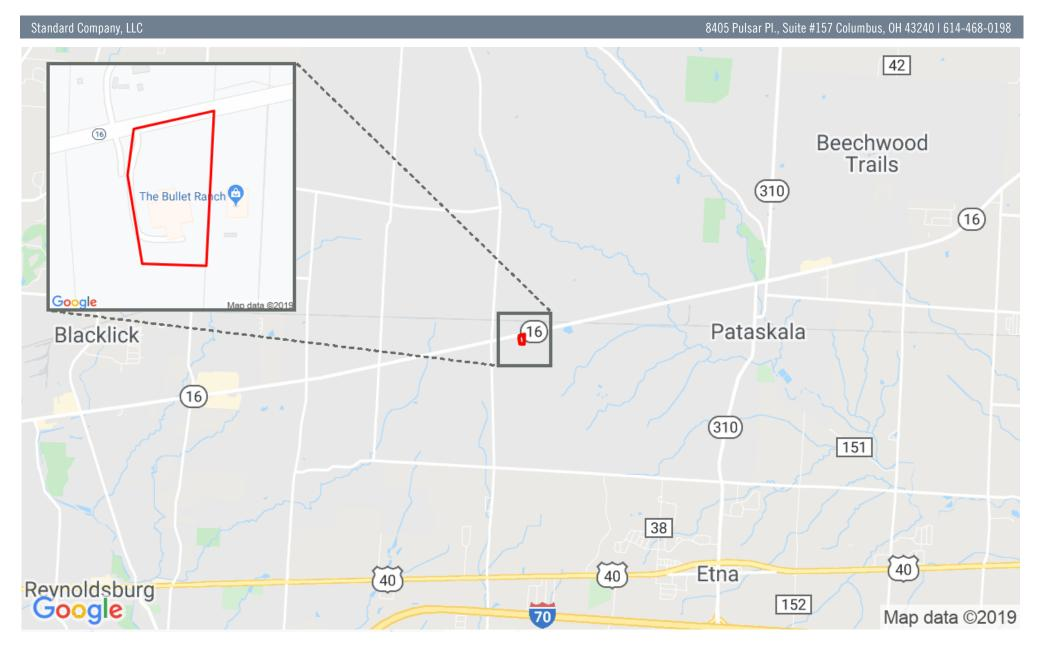
Prime Development Potential With 526 Feet Frontage on Broad Street.

Located 1,500 Feet East of Recently Installed Traffic Light At Intersection of Mink Street and Broad Street.

Jim Wootton - Standard Company LLC, Realtors (614) 956-6125

www.BroadStreetRetail.com











James B Wootton

Standard Company, LLC

8405 Pulsar Pl., Suite #157 Columbus, OH 43240 | 614-468-0198



12477 Broad St

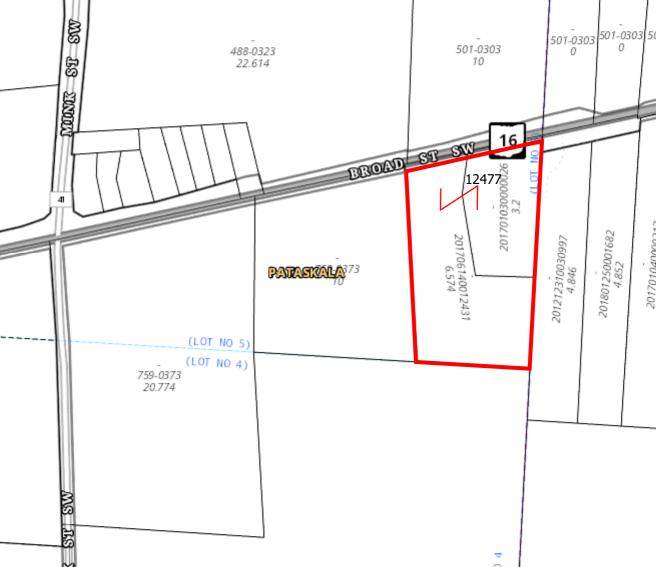
12477 SW Broad St Pataskala, OH 43062





James B Wootton jbw1688@gmail.com 614-956-6125





Michael L. Smith **Auditor, Licking County, Ohio**

CENTENNIAL LLC 12477 E BROAD ST

063 - PATASKALA LK HGHTS LSD-WLJFD Tax District:

School District: LICKING HEIGHTS LSD 07600 Pataskala-Vil-Maps 5 & 6 Neighborhood: Classification: 429 Other retail structures

Acreage:

Property Desc: 3.20 AC

LOT 5

Parcel #: 063-141324-00.001

Rt #: 063-005.00-078.000

1 of 1



ATTRIBUTES 50 Story Height: **Exterior Wall:** Concrete Block 1 s Mtl Heating: 50 S Cooling: (2500)**Basement:** Attic: 150 **Total Rooms:** Bedrooms: 0.0 **Family Rooms:** 1 s CB **Dining Rooms:** S 80 (12000) Full Baths: 0.0 Half Baths: 0.0 Other Fixtures: 0.0 Year Built: 1990 Finished Living Area: 64 1 s CB Fireplace Openings: 0.0 1 S 45 Fireplace Stacks: 0.0 2708 Basement Garage(s): 0.0 Basement Finished: Yes **CURRENT VALUES** AREA First Floor: 0 **Upper Floor:** 0 Land Improvement **Total** 0 Attic: Market 204,800 799,400 1,004,200 Half Story: 0 CAUV 0 0 Crawl: 0 **Basement:** 0 **SALES HISTORY** Pcl # Instrument Type Sale Price Conv# ٧ LO **Previous Owner** 04/21/2004 2 WD - WARRANTY 1100000.00 01416 12477 EAST BROAD STREET L 2 EX - EXEMPT CONVEYANCE 12/26/2002 0.00 99999 Ν Ν Refer to deed **IMPROVEMENTS** Description Yr Built SqFt Value PV1 - Paving Asphalt 35,000 1990 51.500

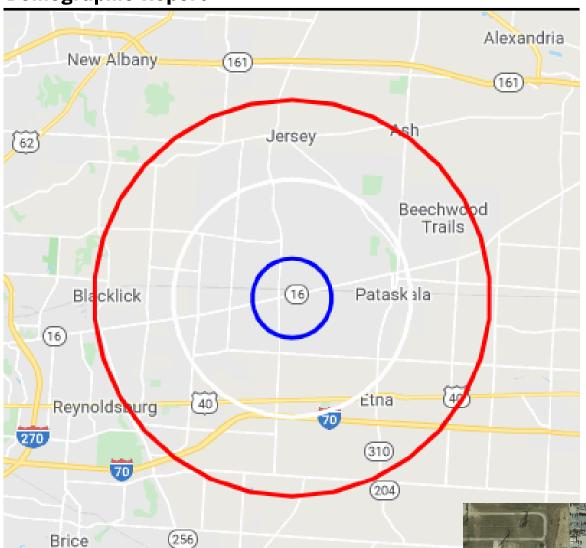
Public information data is furnished by this office, and must be accepted and used by the recipient with the understanding that this office makes no warranties, expressed or implied, concerning the accuracy, completeness, reliability, or suitability of this data. Furthermore, this office assumes no liability whatsoever associated with the use or misuse of such data.

Standard Realtors





Demographic Report



12477 Broad St SW

Population

Google

Distance	Male	Female	Total
1- Mile	244	249	493
3- Mile	3,911	3,927	7,838
5- Mile	22,960	23,605	46,565







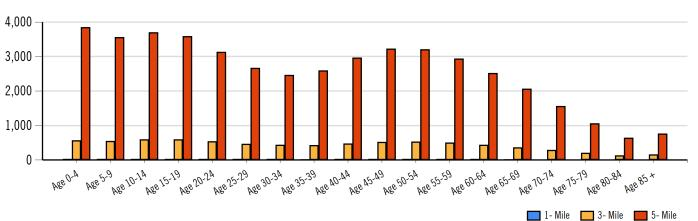




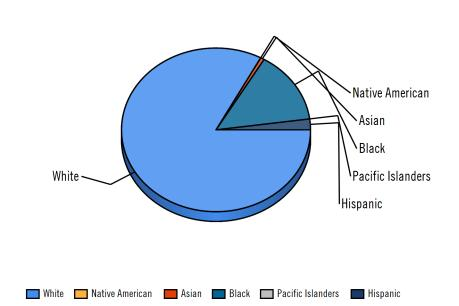
Standard Company, LLC

8405 Pulsar Pl., Suite #157 Columbus, OH 43240 | 614-468-0198

Population by Distance and Age (2018)

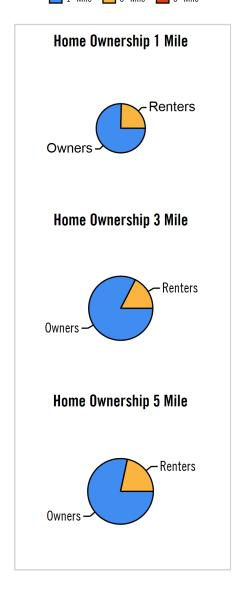


Ethnicity within 5 miles



Employment by Distance

Distance	Employed	Unemployed	Unemployment Rate
1-Mile	256	7	0.29 %
3-Mile	4,098	85	0.92 %
5-Mile	24,812	698	1.77 %











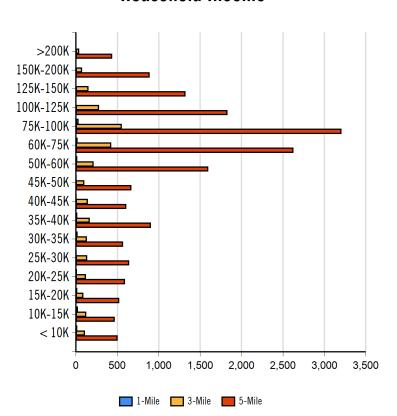
Standard Company, LLC

8405 Pulsar Pl., Suite #157 Columbus, OH 43240 | 614-468-0198

Labor & Income

	Agriculture	Mining	Construction	Manufacturing	Wholesale	Retail	Transportaion	Information	Professional	Utility	Hospitality	Pub-Admin	Other
1-Mile	1	0	26	18	0	43	9	8	27	50	19	21	17
3-Mile	16	2	319	385	75	599	252	89	312	909	286	288	249
5-Mile	80	24	1,289	1,853	591	3,221	1,558	819	2,376	5,997	1,139	1,764	1,621

Household Income



Radius	Median Household Income
1-Mile	\$48,901.00
3-Mile	\$64,315.00
5-Mile	\$77,653.36

Radius	Average Household Income
1-Mile	\$56,589.50
3-Mile	\$73,332.00
5-Mile	\$82,699.32

Radius	Aggregate Household Income
1-Mile	\$9,337,998.90
3-Mile	\$193,722,295.19
5-Mile	\$1,360,354,550.30

Education

	1-Mile	3-mile	5-mile
Pop > 25	324	4,973	28,720
High School Grad	151	1,808	8,856
Some College	73	1,093	6,799
Associates	14	254	1,712
Bachelors	24	833	5,725
Masters	9	258	1,754
Prof. Degree	0	39	536
Doctorate	1	15	93

Tapestry

	1-Mile	3-mile	5-mile
Vacant Ready For Rent	6 %	19 %	24 %
Teen's	12 %	50 %	77 %
Expensive Homes	0 %	47 %	43 %
Mobile Homes	28 %	44 %	44 %
New Homes	25 %	127 %	257 %
New Households	12 %	42 %	70 %
Military Households	0 %	13 %	39 %
Households with 4+ Cars	15 %	86 %	104 %
Public Transportation Users	0 %	1 %	7 %
Young Wealthy Households	0 %	31 %	20 %

This Tapestry information compares this selected market against the average. If a tapestry is over 100% it is above average for that statistic. If a tapestry is under 100% it is below average.









Standard Company, LLC

8405 Pulsar Pl., Suite #157 Columbus, OH 43240 | 614-468-0198

Expenditures

Total Expenditures	7,890,253	%	3-Mile 135,678,783	<u>%</u>	5-Mile 887,081,244	%
	43,735		50,044		53,324	
Average annual household	5,722	13.08 %	6,447	12.88 %	6,823	12.80 %
Food at home	3,856	13.00 %		12.00 %		12.00 %
			4,199 596		4,366	
Cereals and bakery products	548				621	
Cereals and cereal products	196		212		220	
Bakery products	351		384		400	
Meats poultry fish and eggs	770		826		857	
Beef	177		191		198	
Pork	140		150		154	
Poultry	145		154		160	
Fish and seafood	121		131		138	
Eggs	64		68		70	
Dairy products	382		423		444	
Fruits and vegetables	776		853		891	
Fresh fruits	113		125		132	
Processed vegetables	153		164		169	
Sugar and other sweets	143		156		161	
Fats and oils	124		133		138	
Miscellaneous foods	731		794		824	
Nonalcoholic beverages	335		359		369	
Food away from home	1,865		2,248		2,456	
Alcoholic beverages	300		369		403	
Housing	16,213	37.07 %	17,944	35.86 %	18,886	35.42 %
Shelter	9,764		10,810		11,416	
Owned dwellings	5,660		6,593		7,070	
Mortgage interest and charges	2,782		3,366		3,644	
Property taxes	1,909		2,208		2,372	
Maintenance repairs	969		1,018		1,052	
Rented dwellings	3,411		3,359		3,370	
Other lodging	692		857		975	
Utilities fuels	3,969		4,230		4,349	
Natural gas	361		394		410	
Electricity	1,608		1,678		1,711	
Fuel oil	154		162		169	
Telephone services	1,231		1,325		1,364	
Water and other public services	614		669		693	
Household operations	1,045	2.39 %	1,239	2.48 %	1,335	2.50 %
Personal services	277		368		407	
Other household expenses	768		871		927	
Housekeeping supplies	535		594		626	
Laundry and cleaning supplies	151		163		168	
Other household products	308		350		371	
Postage and stationery	75		81		87	
Household furnishings	899		1,068		1,158	
Household textiles	65		77		84	
Furniture	178		229		263	
Floor coverings	20		25		29	
Major appliances	146		145		146	
Small appliances	80		86		93	
Miscellaneous	408		503		540	
Apparel and services	1,090	2.49 %	1,324	2.65 %	1,423	2.67 %
• •		L.4J /0	262	L.UJ /0		2.07 %
Men and boys	211				285	
Men 16 and over	177		222		240	
Boys 2 to 15	34		40		44	
Women and girls	407		462		496	









Standard Company, LLC		8405 Pulsar Pl., Suite #157 Col	lumbus, OH 43240 614-468-0198
Women 16 and over	335	385	419
Girls 2 to 15	72	77	76
Children under 2	85	89	92

Expenditures (Continued)

	1-Mile	%	3-Mile	%	5-Mile	%
Total Expenditures	7,890,253		135,678,783		887,081,244	
Average annual household	43,735		50,044		53,324	
Transportation	6,027	13.78 %	6,900	13.79 %	7,290	13.67 %
Vehicle purchases	1,333		1,611		1,737	
Cars and trucks new	682		808		880	
Cars and trucks used	606		756		808	
Gasoline and motor oil	1,998		2,189		2,264	
Other vehicle expenses	2,338		2,634		2,761	
Vehicle finance charges	162		188		198	
Maintenance and repairs	778		893		947	
Vehicle insurance	1,129		1,228		1,264	
Vehicle rental leases	269		325		349	
Public transportation	357		464		528	
Health care	3,564	8.15 %	3,915	7.82 %	4,066	7.63 %
Health insurance	2,377		2,554		2,636	
Medical services	730		841		887	
Drugs	344		393		409	
Medical supplies	112		125		132	
Entertainment	2,576	5.89 %	3,029	6.05 %	3,208	6.02 %
Fees and admissions	431		567		640	
Television radios	993		1,071		1,098	
Pets toys	922		1,097		1,163	
Personal care products	550		643		689	
Reading	47		54		58	
Education	966		1,205		1,402	
Tobacco products	409		402		397	
Miscellaneous	721	1.65 %	802	1.60 %	862	1.62 %
Cash contributions	1,334		1,375		1,431	
Personal insurance	4,213		5,632		6,381	
Life and other personal insurance	149		180		192	
Pensions and Social Security	4,064		5,451		6,189	

Distance		Estimated Households			Housing Occup	ied By	Housii		
	Year	Projection	2000	Change	1 Person	Family	Owner	Renter	Vacant
1-Mile	2020	1,609	1,533	6.13 %	382	1,133	1,262	347	115
3-Mile	2020	7,615	6,706	11.42 %	1,411	5,774	6,108	1,507	159
5-Mile	2020	24,863	21,592	13.78 %	4,981	18,490	20,206	4,657	1,535
1-Mile	2023	1,566	1,533	3.21 %	372	1,102	1,267	299	264
3-Mile	2023	7,439	6,706	8.75 %	1,378	5,640	6,126	1,313	710
5-Mile	2023	25,033	21,592	14.27 %	5,031	18,592	20,540	4,493	2,310









FOR SALE \$2,400,000

12477 E. Broad St SW, Pataskala, Ohio 43062

17,200 sq. ft. Retail Showroom on 9.774 Acres

Zoned GB – General Business



Harley Davidson Showroom Set to Vacate April 2, 2020.

Prime Development Potential With 526 Feet Frontage on Broad Street.

Located 1,500 Feet East of Recently Installed Traffic Light At Intersection of Mink Street and Broad Street.

Jim Wootton - Standard Company LLC, Realtors (614) 956-6125

www.BroadStreetRetail.com